© Copyright StacoSystems Inc., 2	2008
----------------------------------	------

REVISIONS					
REV.	DESCRIPTION	DATE	APPROVAL		
1.0	REL PER ER-40575				

Notes: Unless otherwise specified.

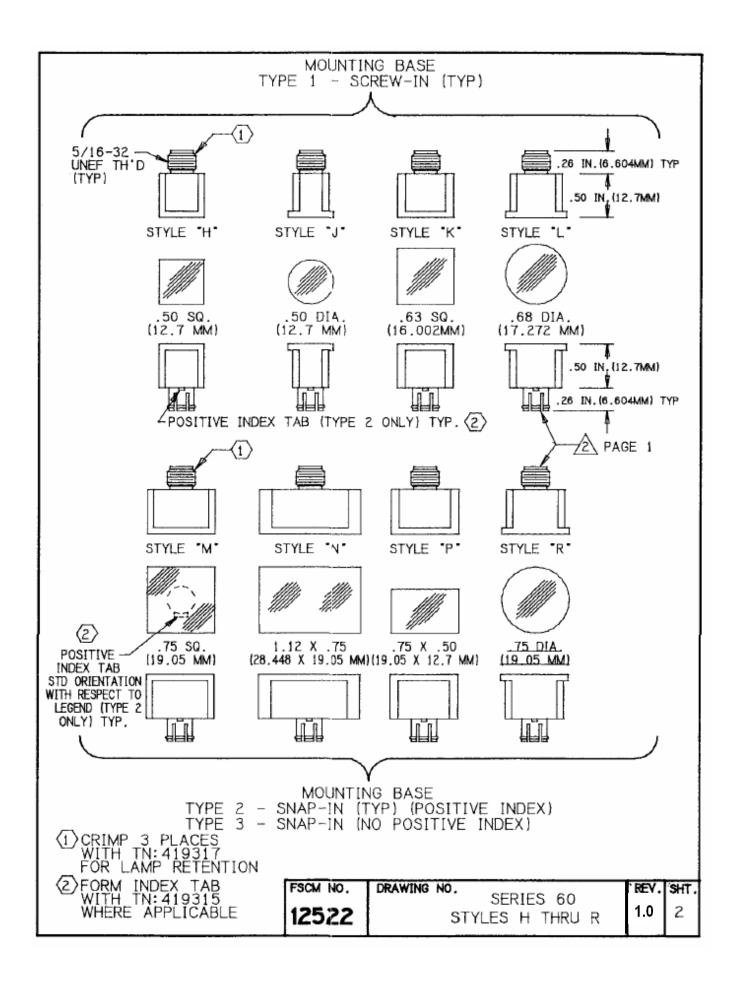
1. Pushbutton assemblies are compatible with environment criteria of MIL-L-3661 and MIL-S-22885 when installed in Stacoswitch/Stacosystems switch/indicators.

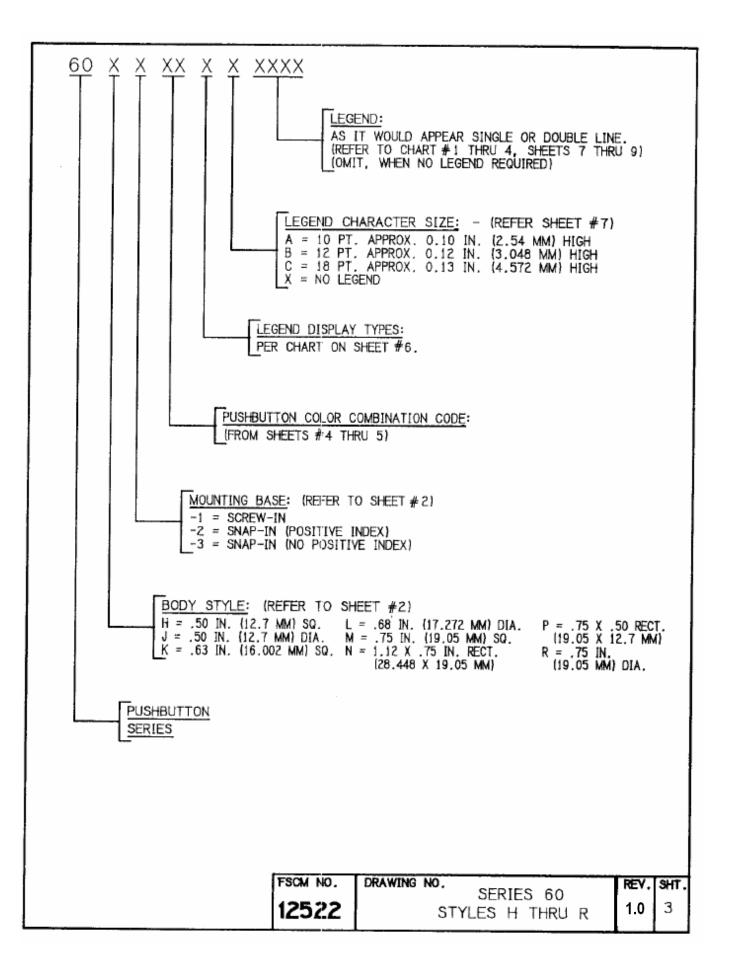


All pushbutton mounting base accept T 1 3/4 lamps (MS25237). Lamps are not furnished.

- 3. Type 1 mounting base mates with Stacoswitch/Stacosystems models #61, 63 & 65.
- 4. Type 2 mounting base mates with Stacoswitch/Stacosystems models #62, 64 & 66, and is supplied with boot seal.
- 5. Type 3 mounting base mates with Stacoswitch/Stacosystems models #62, 64 & 66,

The Information and design disclosed herein was originated by and is the property of STACOSYSTEMS, INC. STACOSYSTEMS, INC. reserves all patent, proprietary, design, manufacturing, reproduction, use and sale rights thereto, and to any article disclosed therein, except to the extent rights are expressly granted to others. The foregoing does not apply to vendor proprietary parts.				Stac One Step	COSYSTE 1139 Baker Street, Co. Phone: (714) 549-304 Fax: (714) 549-093	1		
UNLESS OTHERWISE SPECIFIED DIMENSIONS ARE IN INCHES. TOLERANCES ARE: DECIMALS ANGLES	APPROVALS	DATE	TITLE		TON DIGDI AV GINGI	ELAMB		
.xx ± ± .xxx ±	DRAWN Tony Hana	4-3-08		PUSHBUTTON, DISPLAY, SINGLE LAMP SCREW-IN AND SNAP-IN				
MATERIAL	CHECKED							
N/A			SIZE	CAGE CODE	DWG NO.	REV		
FINISH	PROJ. ENG.		Α	12522	SERIES 60	1.0		
N/A	1 KOJ. LIVO.			IZGEE	STYLES H THRU R			
DO NOT SCALE DRAWING	MGMT.		SCALE	NONE		SHEET 1 OF 11		





		TANDAD	D COLOR	001/075	TION FOR ASSE			
	5	IANDARI	D COLOR	COMBINA	TION FOR SER	ES	60 CODED PUSHBU	TTONS
COMBIN	ON.		P DESCRI	PTION	TRANSLUCENT COLOR FILTER		DY DISCRIPTIONS	LEGEND DISPLAYS (REF) AVAILABLE
(A)	01	RED	- TRA	NSULENT	NONE	WH	ITE - OPAQUE	4
	02	•		4	4		TRANLUCENT	
@	03	GREEN	-			1	OPAQUE	
	04	-					TRANLUCENT	
<u>(A)</u>	05	YELLO	W -			1	OPAQUE	
	06					1	TRANLUCENT	
<b>(A)</b>	07	BLUE	-			<del>                                     </del>	OPAQUE	
	80	•				1	TRANLUCENT	
	09	AMBER	₹ -				OPAQUE	
	10	•					TRANLUCENT	USE
	11	WHITE	-	Ÿ	7		OPAQUE	TYPE 5
	12		TRAN	ISLUCENT	NONE	WH	TE - TRANLUCENT	ENGRAVED — LEGEND _
(A)	13	WHITE	- TRAN	ISLUCENT	PALE BLUE (2)			ONLY
	14	4		4	RED	1	OPAQUE	(SEE SHEET #7
	15						TRANLUCENT	FOR DESCRIPTION
	16				GREEN		OPAQUE	
	17						TRANLUCENT	
	18				YELLOW		OPAQUE	
	19				-		TRANLUCENT	
	20				BLUE		OPAQUE	
	21				•		TRANLUCENT	
	22	Ÿ		Ÿ	AMBER	1	OPAQUE	
	23	WHITE		SLUCENT		WHI	TE - TRANLUCENT	
	24	OPAL V	VHITE-TRA	NSLUCENT	RED	WHI	TE - OPAQUE	
	25	4		4		4	TRANLUCENT	
	26				GREEN		OPAQUE	
	27						TRANLUCENT	
	28				YELLOW		OPAQUE	
	29				•		TRANLUCENT	
	30				BLUE		OPAQUE	
	31						TRANLUCENT	
	32	Ť			AMBER	7	OPAQUE	
	33	OPAL W	HITE-TRA	NSLUCENT		MHI	TE - TRANLUCENT	

RECOMMENDED FOR MILITARY APPLICATIONS. (STANDARD TYPE 5)(SEE SHEET 7)

FSCM NO.	DRAWING NO.	REV.	SHT.
12522	SERIES 60 STYLES H THRU R	1.0	4

PALE BLUE FILTER ADDED FOR MILITARY WHITE.

	STANDA	RD COLOR COMBIN	NATION FOR SE	RIES 60	CODED PU	SHBUTTONS
COMBINATION CODE ON.	CAP	DESCRIPTION	TRANSLUCENT COLOR FILTER		ISCRIPTIONS	LEGEND DISPLAYS (REF) AVAILABLE
34	CLEAR	<ul> <li>TRANSPARENT</li> </ul>	RED	WHITE	- OPAQUE	
35	4	4	-	BLACK	4	
36			GREEN	WHITE		HOE DUCTOOD AND A
37				BLACK		- USE PHOTOGRAPHIC - LEGEND TYPE 1
38			YELLOW	WHITE		2,3,4,6 OR 8: OR
39				BLACK		ENGRAVED TYPE 5 -
40			BLUE	WH!TE		- LEGEND OR PHOTO _ ETCHED TYPE 7
41				BLACK		LEGEND.
42			WHITE	WHITE		2 (SEE SHEET #7
43				BLACK		- FOR DESCRIPTION -
44	7	V	AMBER	WHITE	7	
45	CLEAR	- TRANSPARENT		BLACK-	OPAQUE	
46	SMOKE (	GRAY-TRANSPARENT	RED	WHITE	- OPAQUE	
47	Ā	4	•	BLACK	4	
48			GREEN	WHITE		
49			•	BLACK		- USE PHOTOGRAPHIC - LEGEND TYPE 1
50			YELLOW	WHITE		2,3,4,6 OR 8: OR
51				BLACK		ENGRAVED TYPE 5
52			BLUE	WHITE		- LEGEND OR PHOTO - ETCHED TYPE 5
53				BLACK		LEGEND.
54			WHITE	WHITE		SEE SHEET#7
55			-	BLACK		FOR DESCRIPTION -
56	Ŷ	V	AMBER	WHITE	-	
57	SMOKE 0	RAY-TRANSPARENT	•	BLACK-	OPAQUE	
58						
59					-	
60						

FSCM NO.	DRAWING NO.	REV.	SHT.
12522	SERIES 60 STYLES H THRU R	1.0	5

# LEGEND DISPLAY OPTIONS

	TYPE	NON-ILLU	MINATED	ILLUMIN	ATED
	CODE	LEGEND	BACKGROUND	LEGEND	BACKGROUND
	1.	BLACK	TRANSLUCENT COLOR	BLACK	COLOR
	2.	HIDDEN (NOT EASILY DIS ERNABLE)	TRANSLUCENT WHITE	BLACK	COLOR
	3.	TRANSLUCENT COLOR	BLACK	VISIBLE IN COLOR	BLACK
	4.	HIDDEN (NOT EASILY DIS ERNABLE)	TRANSLUCENT WHITE	VISIBLE IN COLOR	OPAQUE BLACK
	5.	BLACK FILLED (4) ENGRAVING ON EXTERNAL SURFACE	TRANSLUCENT COLOR CAP	BLACK	COLOR
	6.	TRANSLUCENT WHITE	BLACK	VISIBLE IN COLOR	BLACK
		DELETED.			
	8.	BLACK	TRANSLUCENT WHITE	BLACK	COLOR
(3)	Х.	NO LEGEND REQUIRED			



= FILM LEGEND



= ENGRAVED

"DELETED"



= BLACK ON WHITE, YELLOW OR AMBER BACKGROUND WHITE ON ALL OTHER COLORS ⑧

**6** 



PUSHBUTTON WITH CODE "X" FOR LEGEND DISPLAY TYPE WILL BE BUILT AS TYPE 1 (WITH NO LEGEND). CODE "X" NOT RE-COMMENDED, USE ACTUAL DISPLAY TYPE PER THE ABOVE CHART.



= ONLY TYPE 1 AND TYPE 2 DISPLAYS ARE AVAILABLE WITH NO LEGEND.

FSCM NO	. DRAWING NO. SERIES 60	REV.	SHT.
1252		1.0	6

#### LEGENDS

#### THREE LEGEND DISPLAY ARE AVAILABLE



TYPES 1 AND 4, 6 AND 8 EMPLOY A POSITIVE OR NEGATIVE IMAGE ON MYLAR PHOTOGRAPHIC FILM, INSTALLED BEHIND THE PUSHBUTTON LENS CAP (CLEAR).



TYPE 5 EMPLOYS ENGRAVING WITH A CONTRASTING COLOR FILL, INTO THE FRONT SURFACE OF THE PUSHBUTTON LENS CAP.



TYPE 7 EMPLOYS A PHOTO ETCH PROCESS.

#### CHARACTER SIZE

THE CHARACTER FORMAT FOR PHOTOGRAPHIC LEGENDS IN ALPHA-NUMERICS IS ON ALTERNATE GOTHIC #2 WITH LINE RELEATIONSHIPS NOTED BELOW:

THE CHARACTER FORMAT FOR ENGRAVED LEGENDS IN ALPHA NUMERICS IS A COND-ENSED GORTON, WITH THE LINE RELATIONSHIPS NOTED BELOW.

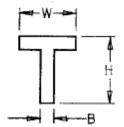


	PHOTO LEGEND	ENGRAVED
LETTER HEIGHT TO WIDTH RATIO (LETTER T)	1.66:1	2: 1
LINE WEIGHT RATIO H B	6:1	8: 1

H = A (10 PT) APPROX. 0.10 IN. (2.5 MM) HIGH B (12 PT) APPROX. 0.12 IN. (3.05 MM) HIGH C (18 PT) APPROX. 0.18 IN. (4.6 MM) HIGH

#### CHART # 1

SINGLE LINE ENGRAVED CHARACTERS (NORMAL ENGRAVING)

#### CHARACTERS AVAILABLE ON PUSHBUTTON CAP, SINGLE LINE

PUSHBUTTON STYLE	10 PT.	12 PT.	18 PT.
"H" CAP	3	2	1
"J" CAP	3	2	1
"K" CAP	4	3	2
"L" CAP	5	4	2
"M" CAP	5	4	2
"N" CAP	8	7	4
*P * CAP	5	4	2
*R * CAP	5	4	2

FSCM NO.	DRAWING NO. SERIES 60	REV.	SHT.
12522	STYLES H THRU R	1.0	7

## CHART # 2

#### DOUBLE LINE ENGRAVED CHARACTERS/LEGEND

CHARACTERS AVAILABLE ON PUSHBUTTON DOUBLE LINE (10 PT., 12 PT. & 18 PT.) "NORMAL" ENGRAVING

PUSHBUTTON STYLE/COMPONENT	10 PT.	SPACED	12 PT.	SPACED	18 PT.	SPACED
"H" CAP	3	.040	<i>2</i> ?.	.024	0	0
"J" CAP	<u>6</u>		<u> </u>		<u>6</u>	
*K* CAP	4	.082	3	.065	2	.023
"L" CAP	<u>{</u>		<b>(</b>		<u>6</u>	
"M" CAP	5	.122	Δ	.105	2	.063
"N" CAP	8	.122	7	.105	4	.063
"P" CAP	5	.040	Z,	.024	0	0
"R" CAP	<u>{6</u>		<u>€</u> \		<u>6</u>	

6 - SPECIAL ORDER ONLY (REFER TO CHART #1, SHEET #7).

# CHART # 3

## SINGLE LINE - FILM LEGEND

CHARACTERS AVAILABLE ON FILM-LEGEND-SINGLE LINE. (10 PT., 12 PT., PT.) HIGH.

PUSHBUTTON STYLE/COMPONENT	10 PT.	12 PT.	18 PT.
"H" CAP	4	3	2.
J CAP	4	3	Ź.
"K" CAP	5	4	2.
"L" CAP	5	4	55
"M" CAP	6	5	3
"N" CAP	10	8	5
*P * CAP	6	5	3.
*R* CAP	6	5	3

FSCM NO.	DRAWING NO. SERIES 60	REV.	SHT.
12522	STYLES H THRU R	1.0	8

## CHART # 4:

# DOUBLE LINE - FILM LEGEND

CHARACTERS AVAILABLE ON FILM LEGEND - DOUBLE LINE (10 PT., 12 PT. & 18 PT.) HIGH.

PUSHBUTTON STYLE/COMPONENT	10 PT.	SPACED e	12 PT.	SPACED	18 PT.	SPACED •
"H" FILM LEGEND	4	.049	3	.032	0	0
"J" FILM LEGEND	<u></u>		<u>/</u> 5		<u>6</u>	
"K" FILM LEGEND	5	.091	.4	.074	2	.033
"L" FILM LEGEND	<u>6</u>		<u>/</u> 5		<u>6</u>	
"M" FILM LEGEND	6	.131	!5	.114	3	.073
"N" FILM LEGEND	10	.131	8	,114	5	.073
"P" FILM LEGEND	6	.049	5	.032	0	0
"R" FILM LEGEND	<u>6</u>		<u> </u>		<u>6</u>	

6 - SPECIAL ORDER ONLY (REFER TO CHART #1, SHEET #7).

## CHART # 3

## SINGLE LINE - FILM LEGEND

CHARACTERS AVAILABLE ON FILM-LEGEND-SINGLE LINE. (10 PT., 12 PT., PT.) HIGH.

PUSHBUTTON STYLE/COMPONENT	10 PT.	12 PT.	18 PT.
"H" CAP	4	3	2
J CAP	4	. 3	2
"K" CAP	5	4	.2
"L" CAP	5	4	.3
"M" CAP	6	5	.3
"N" CAP	10	8	:5
"P" CAP	6	5	:3
"R" CAP	6	5	3

FSCM NO.	DRAWING NO. SERIES 60	REV.	SHT.
12522	STYLES H THRU R	1.0	9

# SPECIFICATION, SERIES 60 PUSHBUTTON:

THE PUSHBUTTON DEFINED BY THIS SPECIFICATION CONTROL DRAWING MEET OR EXCEED ALL APPLICABLE REQUIREMENTS OF MIL-S-22885.

#### MECHANICAL:

- A FACEPLATE WILL WITHSTAND 25 POUND DISTRIBUTED LOAD.
- B RELEMPING MAY BE ACCOMPLISHED WITHOUT TOOLS.

#### ELECTRICAL:

A - DIELECTRIC STRENGTH

SEA LEVEL

1,056 VRMS

70,000 FEET

450 VRMS

B - INSULATION RESISTANCE

1,000 MEGOHMS • 500 VDC

# 3. ENVIRONMENTAL (TO BE MET INSTALLED IN MATING SERIES 60 SWITCH).

A - TEMPERATURE - OPERATING -65°C TO +65°C

B - THERMAL SHOCK -55°C TO +85°C, PER MIL-STD-202C,

METHOD 107, TEST CONDITION A.

C - ALTITUDE SEA LEVEL TO 70,000 FEET.

O MENTION

D - VIBRATION .06 D.A. OR 16 G'S, 10 TO 2,000 HZ PER MIL-STD-202C. METHOD 204, TEST CONDITION B.

E - SHOCK 50 G'S. 11±1 MILLISECOND: PER MIL-STD-202C

METHOD 202.

F - SAND AND DUST PER MIL-STD-202C, METHOD 110, TEST CONDITION,

CONDITION B.

G - HUMIDITY 10 DAYS WITH 10 CYCLES AT 90-98 PERCENT

RELATIVE HUMIDITY AT 56°C PER MIL-STD-202,

METHOD 106.

H - SEAL DRIP PROOF PER MIL-S-22885 (ENCLOSURE

DESIGN -2).

# Appendix A <u>RoHS</u> (<u>Restriction of certain Hazardous Substance</u>) <u>Compliance requirement per EU</u> <u>Directive 2002/95/EC.</u>

No Lead (Pb), Cadmium (Cd), Mercury (Hg), Hexavalent Chromium (Cr<sup>+6</sup>), PBB or PBDE is intentionally added to these devices. Any traces impurities of these substances contained in the parts are below RoHS specified threshold levels:

Substance	RoHS (Max allowed)
Cd (Cadmium)	100ppm or 0.01% by weight
Pb (Lead)	1000ppm or 0.1% by weight
Hg (Mercury)	1000ppm or 0.1% by weight
Cr6+ (Hexavelant Chromium)	1000ppm or 0.1% by weight
PBBs (Polybrominated Biphenyls)	1000ppm or 0.1% by weight
PBDEs (Polybrominated Dipheny Ethers)	1000ppm or 0.1% by weight

# Exemptions to the RoHS Directive:

Lead as an alloying element in steel containing up to 0.35 % lead by weight, aluminum containing up to 0.4 % lead by weight and as a copper alloy containing up to 4 % lead by weight.

Note1: Lamps are not included.

Note2: The product does not contain printed circuit board (PCB).

CACE CODE	DRAWING NO		
CAGE CODE	SERIES 60	REV.	SHEET
12322	STYLES H THRU R	1.0	11